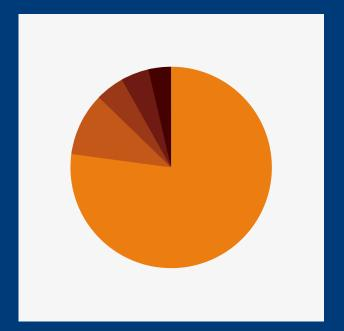
## CHONGQING

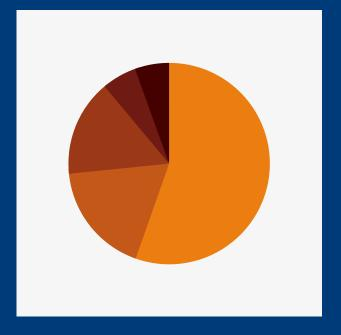
## GLOBAL MARKET

In 2020, Chongqing exported \$55.4B, making it the 10th largest exporter out of the 31 exporters in China.

In the same year, Chongqing imported \$32.3B, making it the 12th largest importer out of the 31 importers in China.

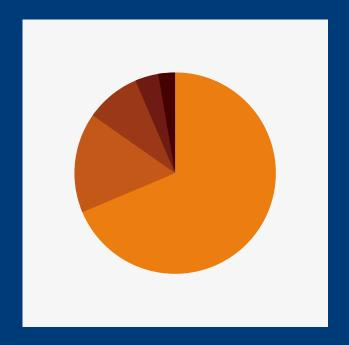


In 2020, the top exports of Chongqing were Automatic data processing machines (\$26.5B), Communication apparatus (excluding telephone sets) (\$3.48B), Electronic integrated circuits (\$1.58B), Telephones for cellular networks (\$1.55B), and Motorcycles (\$1.25B).

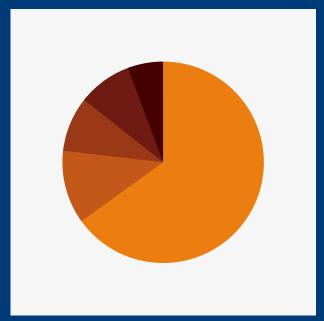


In 2020, the top imports of Chongqing were Electronic integrated circuits: processors and controllers (\$9.82B), Electronic integrated circuits: memories (\$3.19B), Units of automatic data processing machines (\$2.75B), Electronic integrated circuits: others (\$989M), and Telephone sets (\$976M).

## THE LATEST DATA



In July 2021, the top exports of Chongqing were Computers (\$3.34B), Telephones (\$782M), Integrated Circuits (\$429M), Motorcycles (\$183M), and Cars (\$131M); exporting mostly to United States (\$1.59B), Hong Kong (\$1.06B), Germany (\$675M), India (\$249M), and Netherlands (\$199M)



In July 2021 the top imports of Chongqing were Integrated Circuits (\$1.27B), Computers (\$230M), Office Machine Parts (\$172M), Machines and apparatus (\$169M), and Sulfate Chemical Woodpulp (\$111M), importing mostly from Taiwan (\$708M), South Korea (\$450M), China (\$314M), Japan (\$283M), and Vietnam (\$282M).

In July 2021 Chongqing exported \$6.92B and imported \$3.36B, resulting in a positive trade balance.

Between July 2020 and July 2021 the exports and the imports of Chongqing have increased (respectively of 23.2% and 13.3%).

